

### Daily Derivatives & Market Report

### **CONTENTS**

Page No.	Particulars
2	Market Summary
3	Nifty Futures – Derivatives Snap
4	Bank Nifty Futures – Derivatives Snap
5	Activity in Nifty Options
6	What do Nifty Technical suggest
7	Disclaimer

# Index Trend Analysis

Pivot(Daily)	Close	S2	S1	Pivot	R1	R2	Daily	Weekly	Monthly
Nifty	12987	12704	12846	12932	13073	13159	Buy	Buy	Buy
Sensex	44260	43289	43774	44068	44554	44847	Buy	Buy	Buy
Nifty Futures	12987	12711	12849	12924	13061	13136	Buy	Buy	Buy
Bank Nifty	29550	28665	29108	29365	29807	30065	Buy	Buy	Neutral
CNX IT	21860	21399	21630	21774	22005	22149	Buy	Buy	Buy
CNX Midcap	19196	18843	19020	19121	19298	19400	Buy	Buy	Neutral
CNX Small Cap	6377	6261	6319	6350	6409	6440	Buy	Buy	Neutral

Friday, November 27, 2020



### Market Summary

Domestic Indices	Close	Points	% Chg
SENSEX	44259.74	431.64	0.98
NIFTY	12987.00	128.60	1.00
MIDCAP	16598.06	154.37	0.94
SMLCAP	16480.06	116.77	0.71
BSEFMC	11719.46	98.42	0.85
AUTO	19831.02	62.18	0.31
POWER	1992.65	14.37	0.73
REALTY	2006.80	16.40	0.82
BSE IT	21839.27	78.42	0.36
BANKEX	33843.58	386.90	1.16
OILGAS	13273.94	-30.17	-0.23
METAL	10216.10	404.98	4013

		Pre.	%
Currency Futures	Close	Pts	Chg
29-Dec-20 USD-INR	74.09	-0.06	-0.08
29-Dec-20 EUR-INR	88.19	0.06	0.07
29-Dec-20 GBP-INR	98.90	0.21	0.21
29-Dec-20 JPY- INR	71.05	0.09	0.12

Advance/ Decline	Adv	Dec	Un Ch.
NSE	1254	623	140
BSE	1732	1022	186

FII/DII Capital Mkt*	Buy	Sell	Net
DII	3016	6416	(3400)
FII	8037	6010	2027

<sup>\*</sup>NOTE: - FII AND DII data figure is provisional

## Market Commentary

After a cautious start of the day, markets remained volatile for the most part of the session, with the 'Quarterly Statistics on Deposits and Credit of Scheduled Commercial Banks (SCBs), September 2020' - released by the Reserve Bank of India (RBI) has indicated that bank credit growth decelerated to 5.8 percent in Q2 (July- September) of FY21 from 8.9 percent in the year-ago period. It also said aggregate deposits of banks rose 11 percent year-on-year in the July-September period as compared to 10.1 percent growth a year ago.

But, key indices gained traction in the last hour of the trade to end with strong gains, after IT industry body Nasscom said that Indian tech start-ups are witnessing a gradual recovery with revenue acceleration and funding improving their cash availability and giving them longer runway to operate. Nasscom had conducted a 'Start-up Pulse Survey II' to understand what has changed and what the next six months look like for the tech start-up ecosystem in the country. The first survey was conducted in April–May this year. Besides, RBI Governor Shaktikanta Das stated that after seeing a sharp GDP contraction in the first quarter, the Indian economy has exhibited a stronger than expected momentum in activity. However,

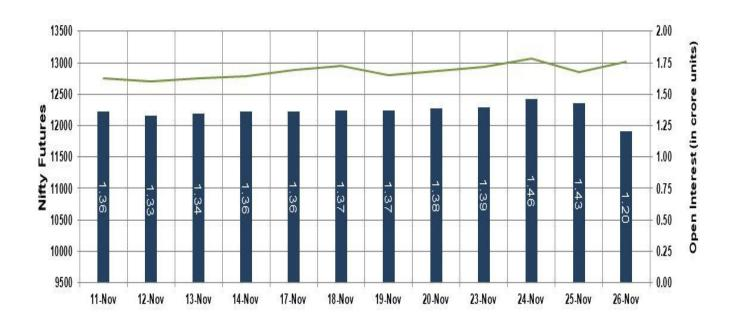
On the global front, European markets were trading mostly in green as a global equity market rally takes a breather. Asian markets ended mostly higher on Thursday, after the Bank of Korea retained its interest rate at a record low and lifted its growth outlook as exports are set to improve gradually with global recovery, and investment maintains its growth. The Monetary Policy Board of the Bank of Korea, on Thursday, decided to hold its key policy rate at 0.50 percent, as widely expected. The bank projected the economy to contract 1.1 percent this year instead of 1.3 percent decline estimated previously. The outlook for next year was revised up to 3 percent from 2.8 percent.

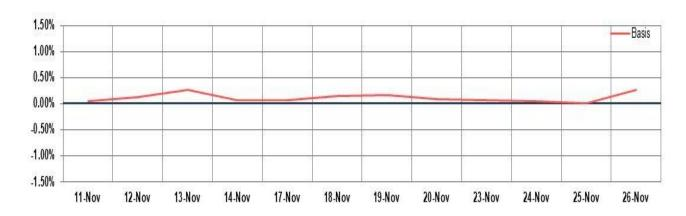
BSE CASH	2942	3974	(26)
NSE CASH	61371	67495	(9)
NSE FO	7257499	3891690	86

FII Derivatives	Buy	Sell	Net
Ind. Futures	7282	7399	(117)
Ind. Options	767041	764708	2334
Stk. Futures	24890	22352	2537
Stk. Options	2315	1840	474



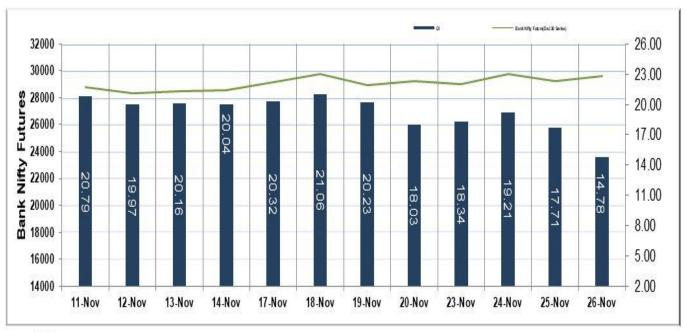
## Nifty Futures

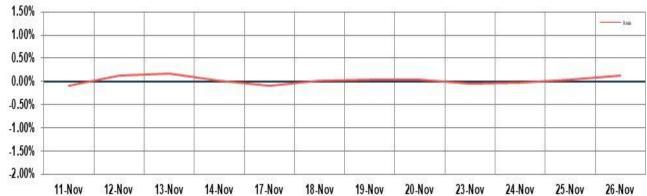






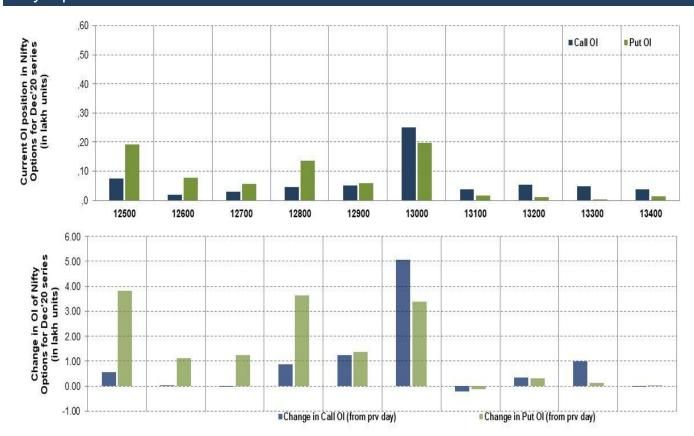
## Bank Nifty Futures







## Nifty Options

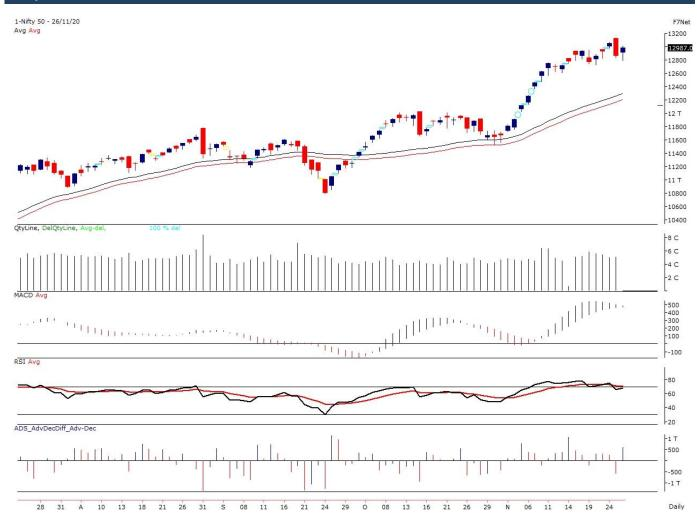


Note – Change in OI of Nifty Options refers to change from previous trading day Source-NSE, SIHL Derivatives Research (Institutional Equities)

- → Among Nifty calls 13,000 SP from the Dec month expiry was the most active call with an addition of 0.51 million in open interests.
- → Among Nifty puts 13,000 SP from the Dec month expiry was the most active put with an addition of 0.34 million in open interests.
- → The maximum OI outstanding for Calls was at 13,000 SP (2.51) and that for Puts was at 13,000 SP (1.97mn)



## Nifty Technical & Indices Levels



Nifty Cash prices have settled at 12987.00 up by 1.00 percent from the previous close. On the upper side it has resistance of 13050 and 13190 levels, while lower side it has support of 12880 and 12760 levels. Intraday traders should be cautious and take position accordingly.



#### Disclaimer:

The InformSation provided by SMS or in newsletter or in any document has been prepared by Shah Investor's Home Ltd (SIHL). The Information provided by SMS or in newsletter does not constitute an offer or solicitation for the purchase or sale of any financial instrument or as an official confirmation of any transaction. The information contained herein is from publicly available data or other sources believed to be reliable, but we do not represent that it is accurate or complete and it should not be relied on as such. SIHL or any of its affiliates/ group companies shall not be in any way responsible for any loss or damage that may arise to any person from any inadvertent error in the information contained in this report or SMS. This Information provided by SMS, reports or in newsletter is provided for assistance only and is not intended to be and must not alone be taken as the basis for an investment decision. The user assumes the entire risk of any use made of this information. Each recipient of this Information provided by SMS, report or in newsletter should make such investigation as it deems necessary to arrive at an independent evaluation of an investment in the securities of companies referred to in this information provided by SMS, report or in newsletter (including the merits and risks involved), and should consult his own advisors to determine the merits and risks of such investment. The investment discussed or views expressed may not be suitable for all investors. This information is strictly confidential and is being furnished to you solely for your information.

The information should not be reproduced or redistributed or passed on directly or indirectly in any form to any other person or published, copied, in whole or in part, for any purpose. The information provided by report or SMS is not directed or intended for distribution to, or use by, any person or entity who is a citizen or resident of or located in any locality, state, country or other jurisdiction, where such distribution, publication, availability or use would be contrary to law, regulation or which would subject SIHL and affiliates/ group companies to any registration or licensing requirements within such jurisdiction. The distribution of this Information provided by SMS or in newsletter in certain jurisdictions may be restricted by law, and persons in whose possession this Information provided by SMS or in newsletter comes, should inform themselves about and observe, any such restrictions. The information given or Information provided by SMS, report or in newsletter is as of the date of the issue date of report or the date on which SMS provided and there can be no assurance that future results or events will be consistent with this information. This information is subject to change without any prior notice. SIHL reserves the right to make modifications and alterations to this statement as may be required from time to time. However, SIHL is under no obligation to update or keep the information current.

Nevertheless, SIHL is committed to providing independent and transparent recommendation to its client and would be happy to provide any information in response to specific client queries. Neither SIHL nor any of its affiliates, group companies, directors, employees, agents or representatives shall be liable for any damages whether direct, indirect, special or consequential including lost revenue or lost profits that may arise from or in connection with the use of the information. Past performance is not necessarily a guide to future performance. The disclosures of interest statements incorporated in the Information provided by SMS, report or in newsletter are provided solely to enhance the transparency and should not be treated as endorsement of the views expressed in the report. The analyst for this report certifies that all of the views expressed in this report accurately reflect his or her personal views about the subject company or companies and its or their securities, and no part of his or her compensation was, is or will be, directly or indirectly related to specific recommendations or views expressed in this report.

#### About Us:

Shah Investor's Home Ltd (SIHL) is an ISO 9001:2008 Certified financial Services Company established in 1994 at Ahmadabad, Gujarat. Customer satisfaction is guaranteed through our diversified product portfolio, professional management and customer first attitude. SIHL was the first broking house in Gujarat with membership in National Securities Depository Ltd (NSDL) and was the first broking name providing services in NSE F&O in Ahmedabad. Today, SIHL ranks among the top most players in Gujarat in retail stock broking area with 45 branches, 350 franchisee across India and providing service to more than 1,25,000 clients.